

# **CCSSE** 2014 Findings for Tacoma Community College

**Institutional Research** 



#### **Presentation Outline**


- CCSSE Overview
- Student Respondent Profile
- CCSSE Benchmarks
- Surveys Page on the Portal



### **CCSSE** Overview

# The Community College Survey of Student Engagement (CCSSE)

CCSSE is designed to capture student engagement as a measure of institutional quality.





# Student Respondent Profile

### **Survey Respondents**

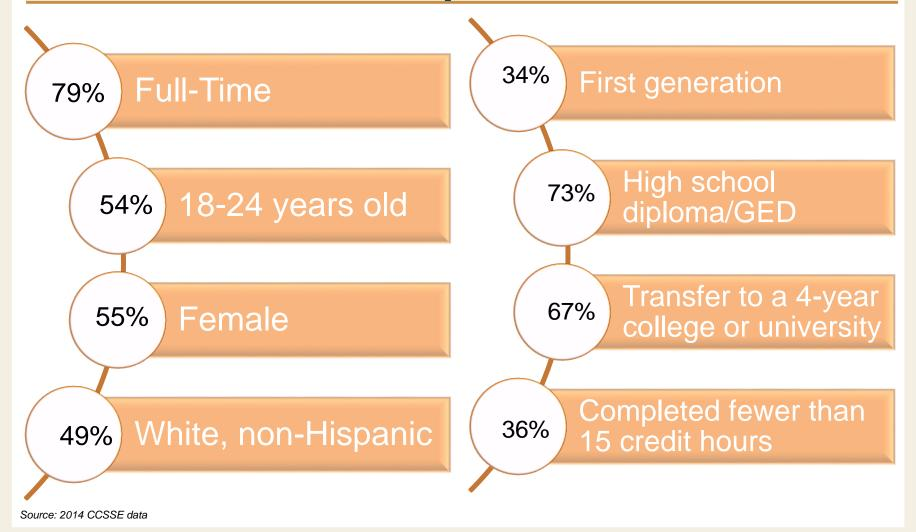
#### Nationally (2014 CCSSE cohort):

 438,756 students from 684 institutions participated

#### At TCC:

- 729 adjusted survey count
- 91% overall "percent of target" rate

# Why Student Engagement is so Important at TCC: Student Respondent Profile



# Why Student Engagement is so Important at TCC: Barriers to Returning to College



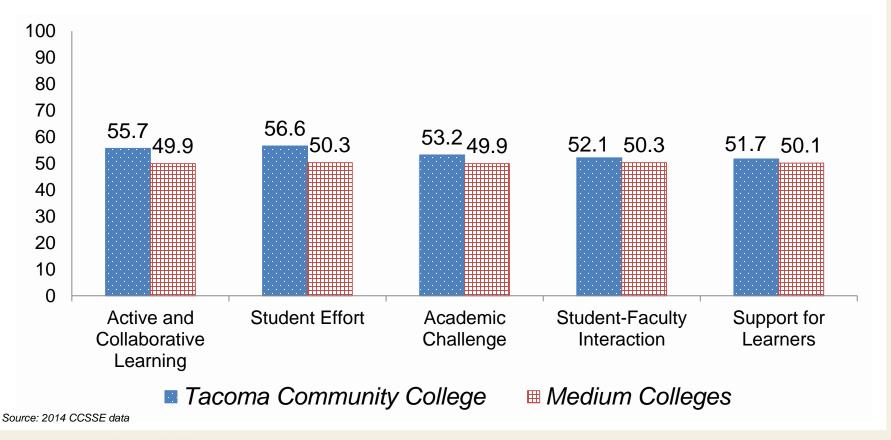
<sup>\*</sup>Students had the choice to respond to all of these questions.



# **CCSSE** Findings by Benchmarks

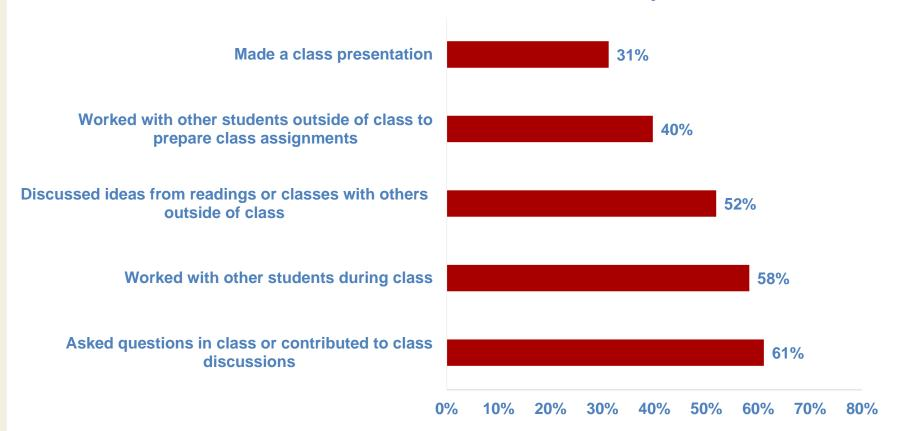
# CCSSE Benchmarks for Effective Educational Practice

## Benchmark Scores for Tacoma Community College compared to Medium-sized colleges



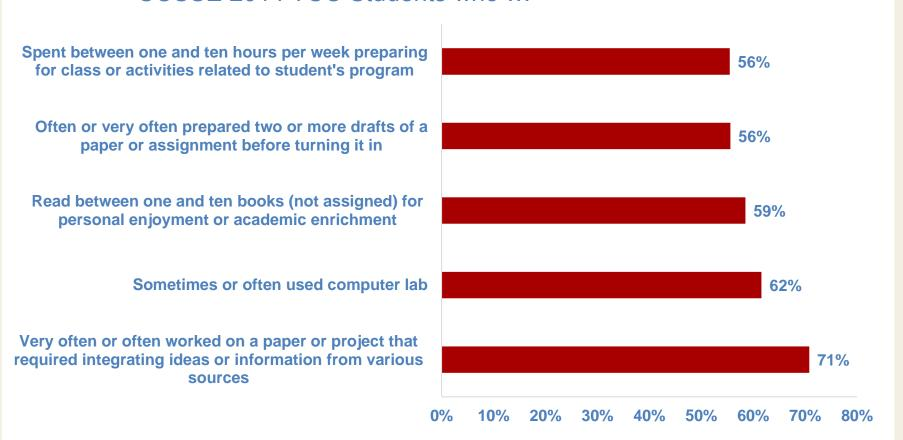
### 1. Active and Collaborative Learning

CCSSE 2014 TCC Students who often or very often...



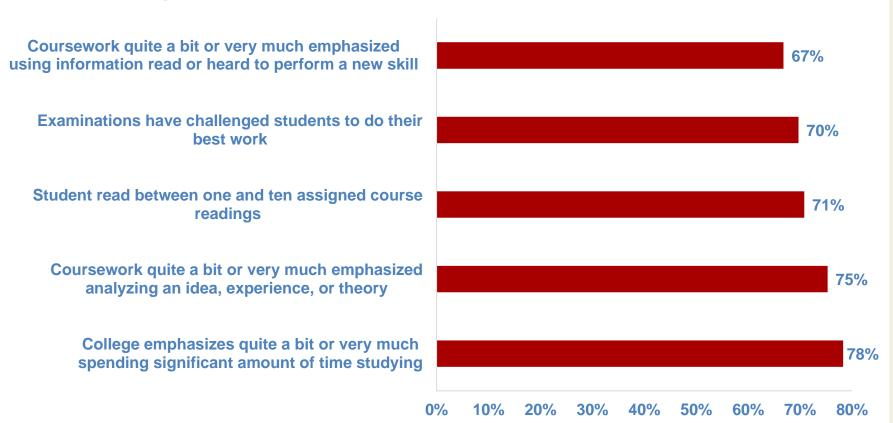
#### 2. Student Effort

CCSSE 2014 TCC Students who ...



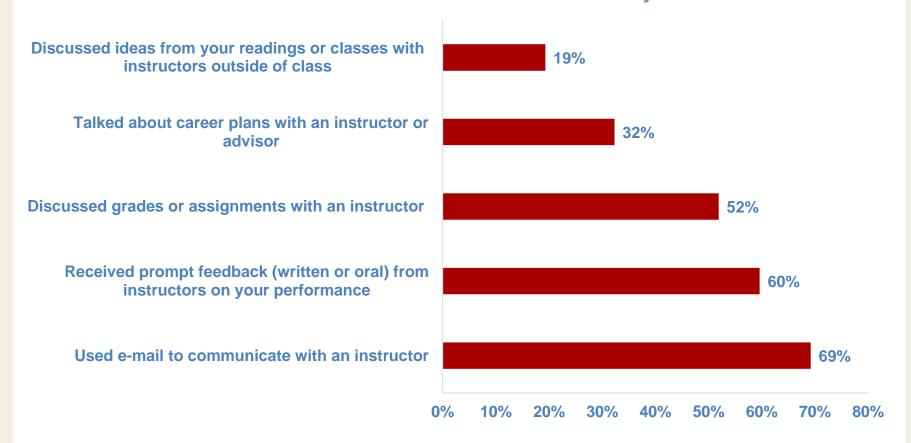
### 3. Academic Challenge

#### Experiences such as ...



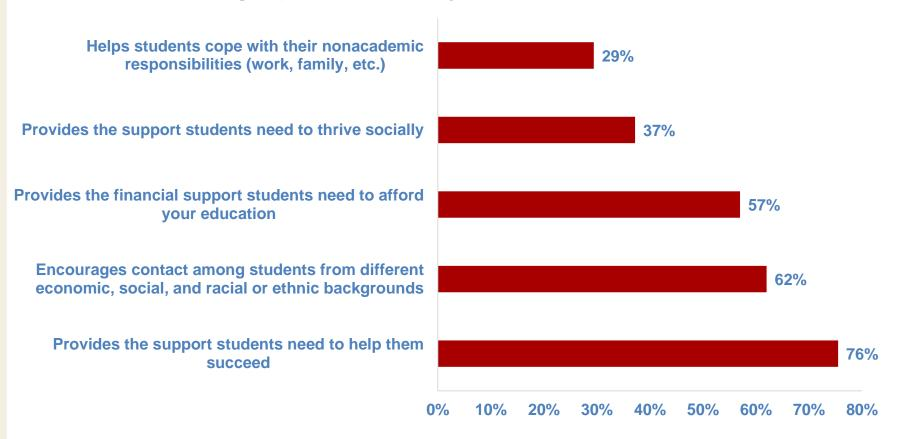
#### 4. Student-Faculty Interaction

CCSSE 2014 TCC Students who often or very often ...



### 5. Support for Learners

The college quite a bit or very much ...



### Surveys Page on the Portal

